National Public Opinion Survey

PERCEPTION TOWARDS BERSIH 4 RALLY

Period : 15 – 21 August 2015

- 1010 voters aged 21 and above were interviewed via telephone (fixed and mobile lines)
- The survey respondents are from all states across Peninsular Malaysia
- Voters were selected through random stratified sampling method along the lines of ethnicity, gender, age and parliament constituencies.
- All of the constituencies (12 states and across 165 parliament constituencies) were surveyed and the selection of the respondents is proportional with respect to the population in each parliament constituency.
- Respondents were interviewed in their own language of preferences
- Survey margin of error estimated at ±3.08%
- The survey was conducted on 15 August – 21 August 2015

METHODOLOGY

Respondent Profile

Ethnicity

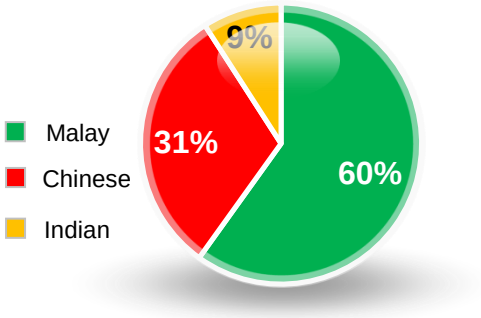

Gender

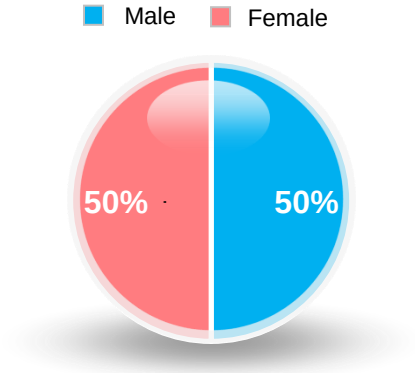

Occupation

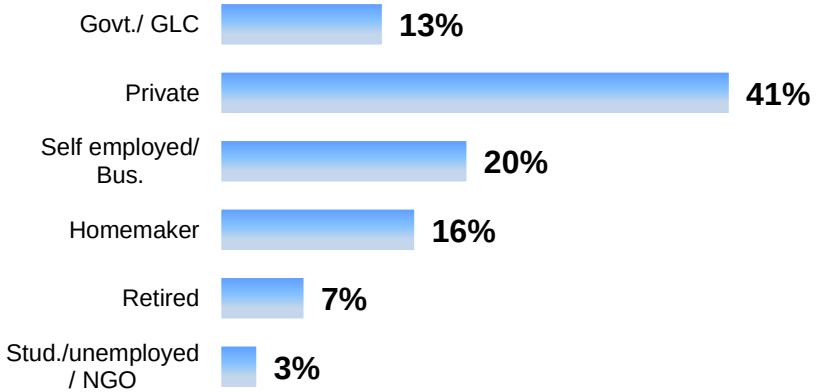

Internet Access

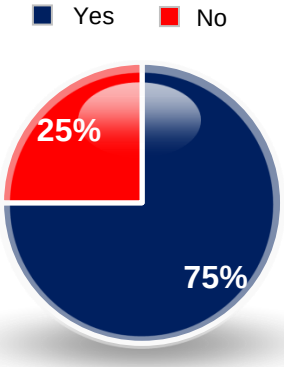

Age Group

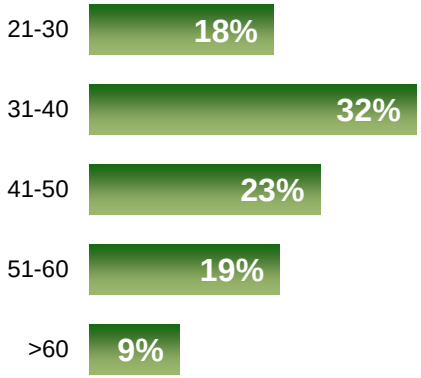

Monthly Household Income

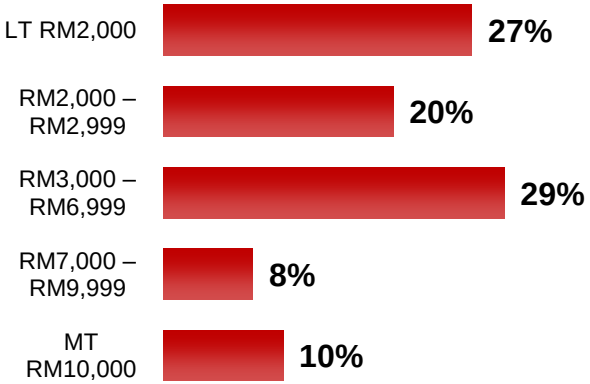

Note: Govt./ GLC= Government/ statutory bodies (e.g: federal government, MARA, SALCRA)/ GLC (e.g: TNB, Petronas, Telekom, MAS, Maybank); Self-employed/ Bus=Employer / Self employed (e.g. Own small business, own farm, direct sale); Stud./ Unemployed= Student, Unemployed, lost ability to work

MERDEKACENTER FOR OPINION RESEARCH

Perception towards Bersih

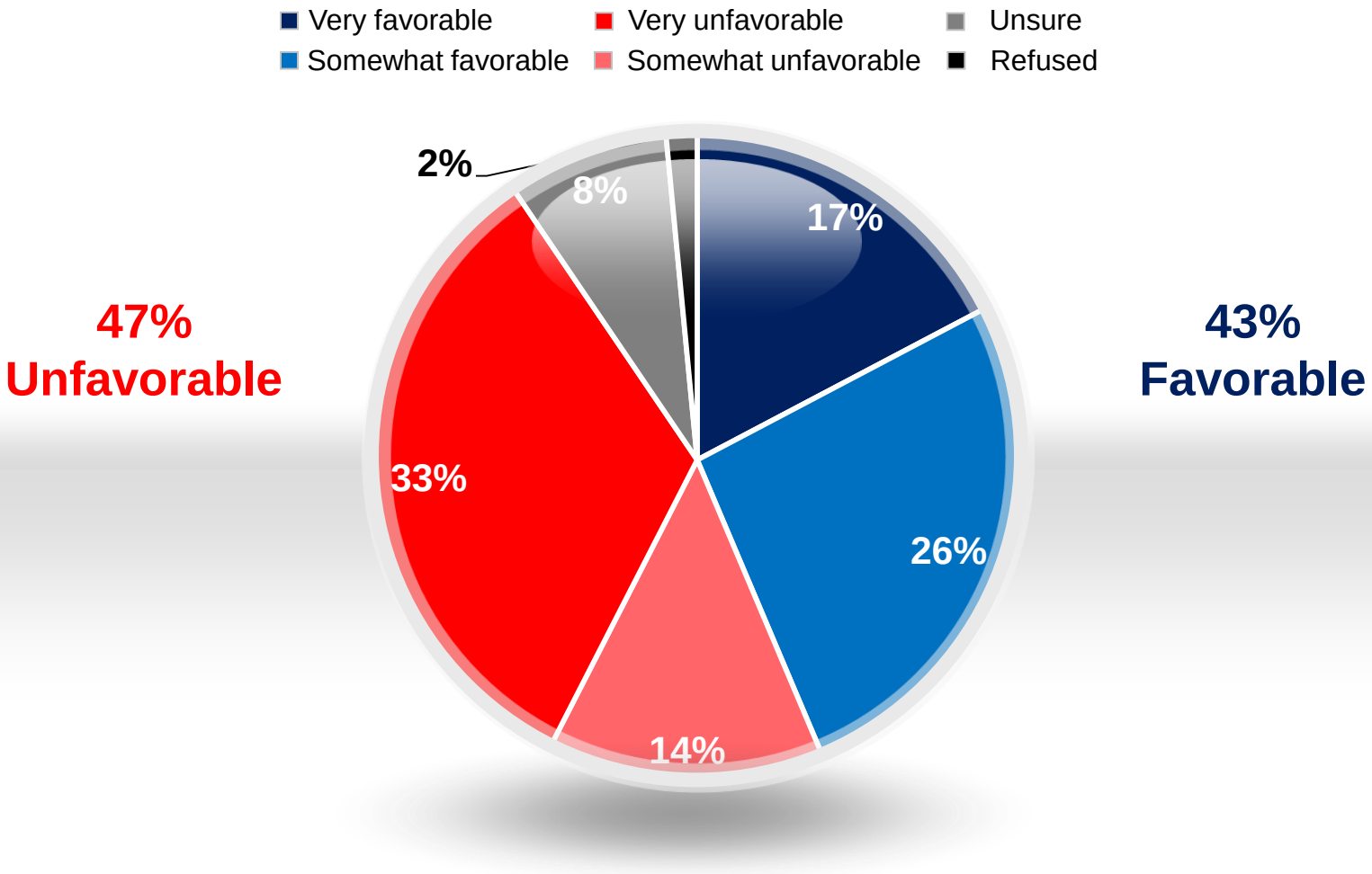

Q: What do you think of BERSIH? Are you…

MERDEKACENTER FOR OPINION RESEARCH

Perception towards Bersih

Ethnicity

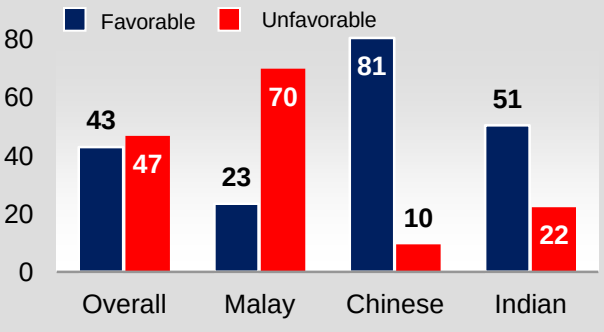

Gender / Setting

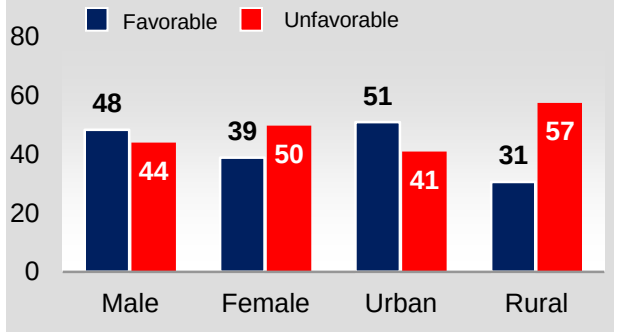

Age Group

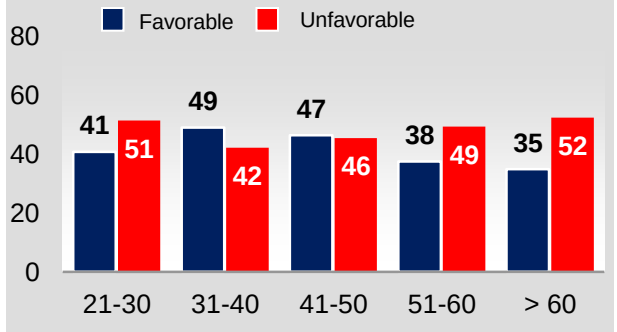

Occupation

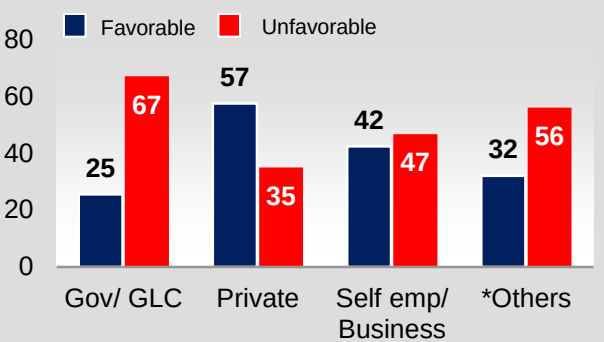

Household income (RM)

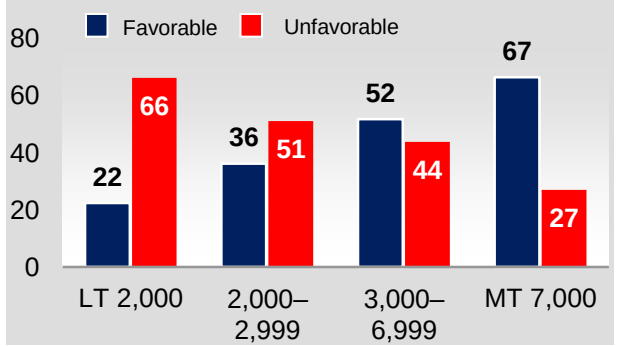

Internet access / Media

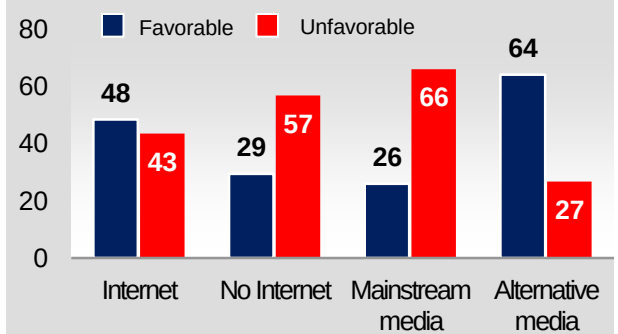

** Homemaker, Retired, Students, Unemployed*

Q: What do you think of BERSIH rally? Are you…

MERDEKACENTER FOR OPINION RESEARCH

Reasons for supporting Bersih rally

Demography	Improvement of institutions	Unhappy with the government	Unhappy with PM Najib Razak	Angry with GST	Angry over1MDB issue
Total	**39%**	**25%**	**13%**	**11%**	**2%**
Malay	51%	10%	15%	10%	1%
Chinese	38%	30%	14%	11%	3%
Indian	11%	44%	8%	11%	
< RM2,000	39%	18%	14%	15%	
RM2,000 – RM2,999	33%	18%	12%	8%	6%
RM3,000 – RM6,999	36%	25%	17%	11%	2%
> RM7,000	51%	28%	10%	6%	2%
Urban	42%	24%	13%	11%	1%
Rural	28%	28%	14%	9%	7%

Q:Pleaase state the reason(s) why you support/not support the BERSIH rally

MERDEKACENTER FOR OPINION RESEARCH

Reasons for opposing Bersih rally

Demography	Fear of violence and chaos	Do not think that BERSIH can achieve anything	Fear that the Malay community will be marginalised	Others
Total	52%	22%	4%	2%
Malay	56%	23%	5%	3%
Chinese	42%	20%	1%	
Indian	54%	12%	3%	
< RM2,000	60%	17%	5%	4%
RM2,000 – RM2,999	48%	27%	4%	4%
RM3,000 – RM6,999	51%	22%	4%	1%
> RM7,000	45%	25%	3%	
Urban	51%	22%	4%	1%
Rural	55%	21%	4%	4%

Q:Pleaase state the reason(s) why you support/not support the BERSIH rally

MERDEKACENTER FOR OPINION RESEARCH