#### Public Opinion Survey Q1/2014 Peninsular Malaysia Voter Survey

7th - 20th March 2014

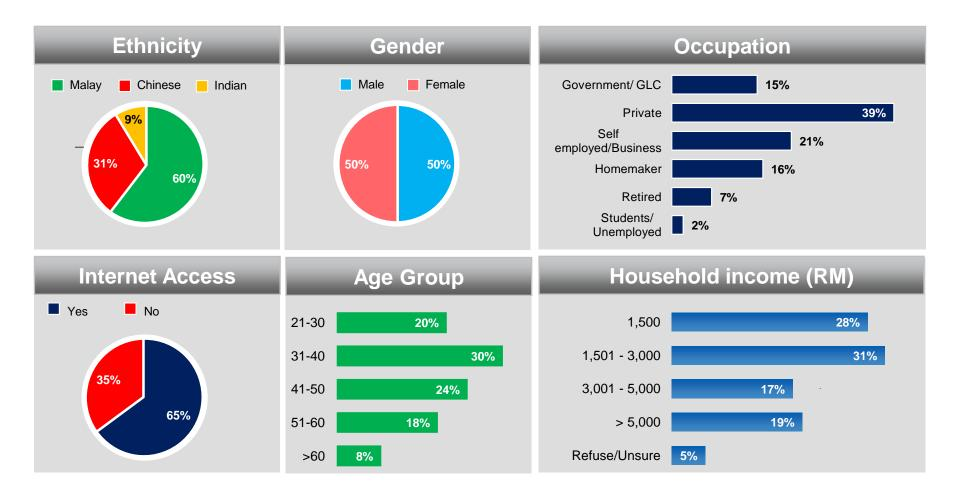
## Methodology

- 1005 voters aged 21 and above were interviewed via telephone
- The survey respondents are from all states across Peninsular Malaysia
- Voters were selected through random stratified sampling method along the lines of ethnicity, gender, age and parliament constituencies.
- All of the constituencies (12 states and 165 parliament constituencies) were surveyed and the selection of the respondents is proportional with respect to the population in each parliament constituency.
- Respondents were interviewed in their own language of preferences
- Survey margin of error estimated at ±3.09%
- The survey was conducted on 7<sup>th</sup> 20<sup>th</sup> March 2014

Note: Total percentages presented may or may not add up to 100% due to rounding up of figures.

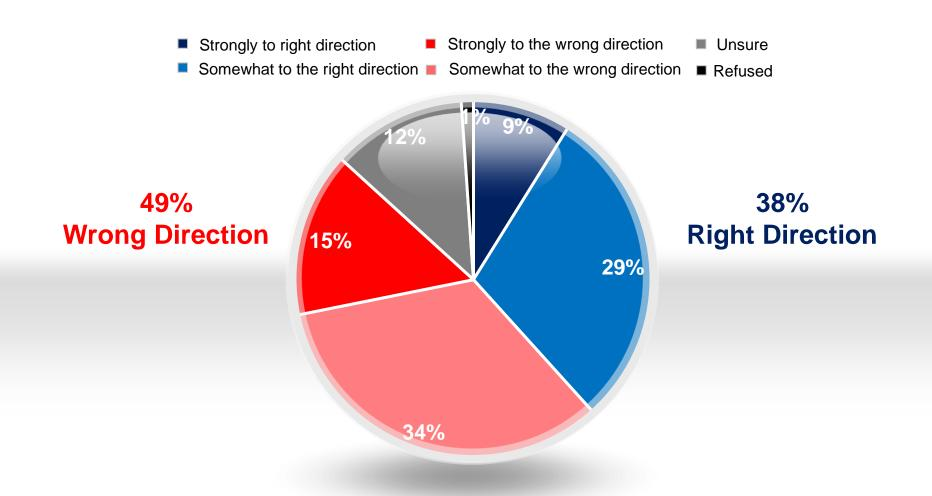


## **Respondent Profile**





### **Direction of the Country**

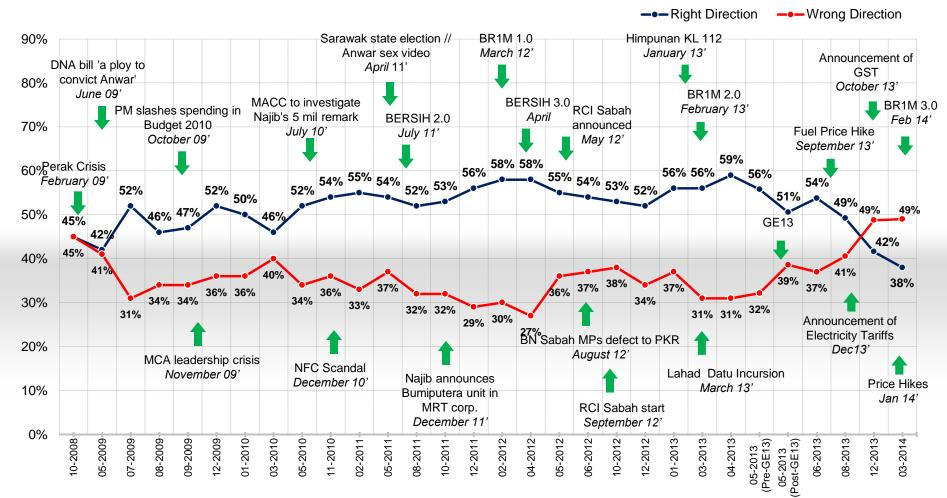


Q: Do you feel things in this country are going in the right direction, or do you feel things have gotten on the wrong track?



## **Direction of the Country**

#### Right versus Wrong direction



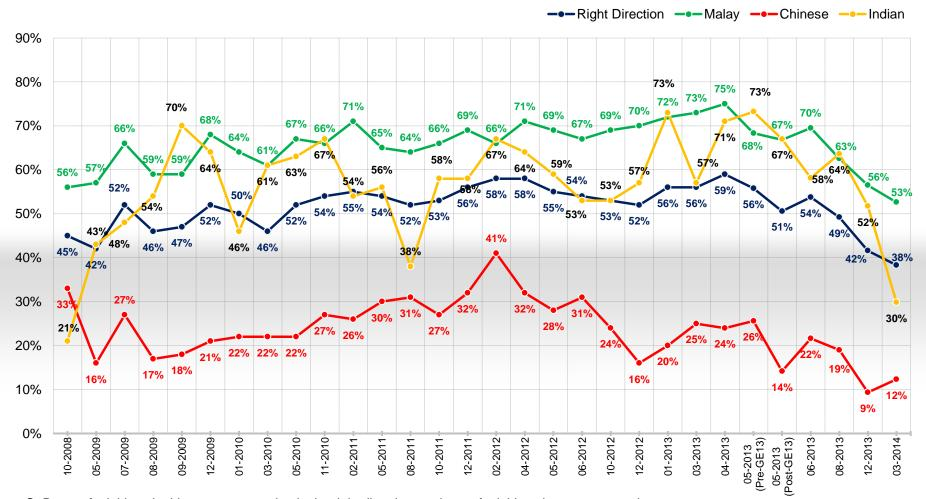
Q: Do you feel things in this country are going in the right direction, or do you feel things have gotten on the wrong track?



Page • 5

## **Direction of the Country**

#### Right direction across Ethnicity

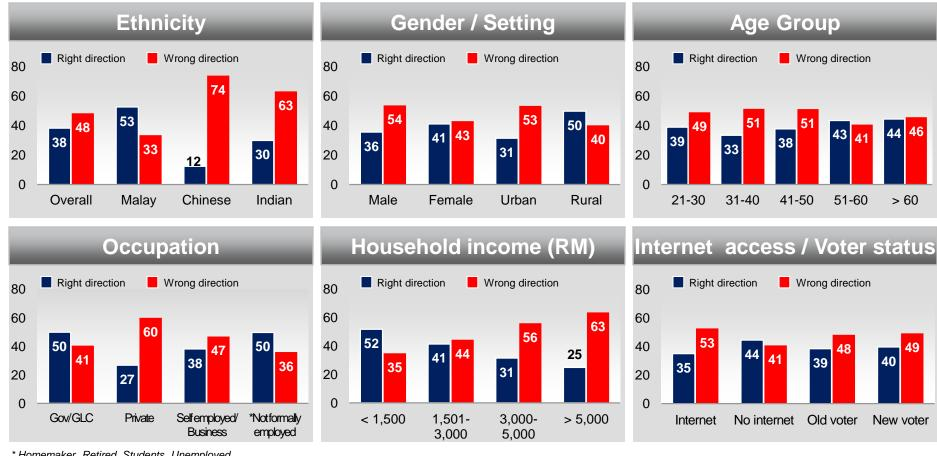


Q: Do you feel things in this country are going in the right direction, or do you feel things have gotten on the wrong track?



Page • 6

## **Direction of the Country**

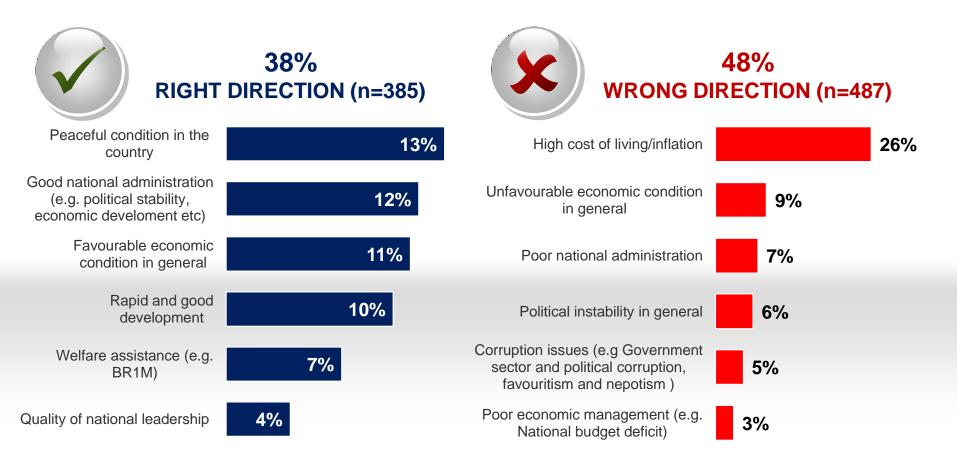


\* Homemaker, Retired, Students, Unemployed

Q: Do you feel things in this country are going in the right direction, or do you feel things have gotten on the wrong track?



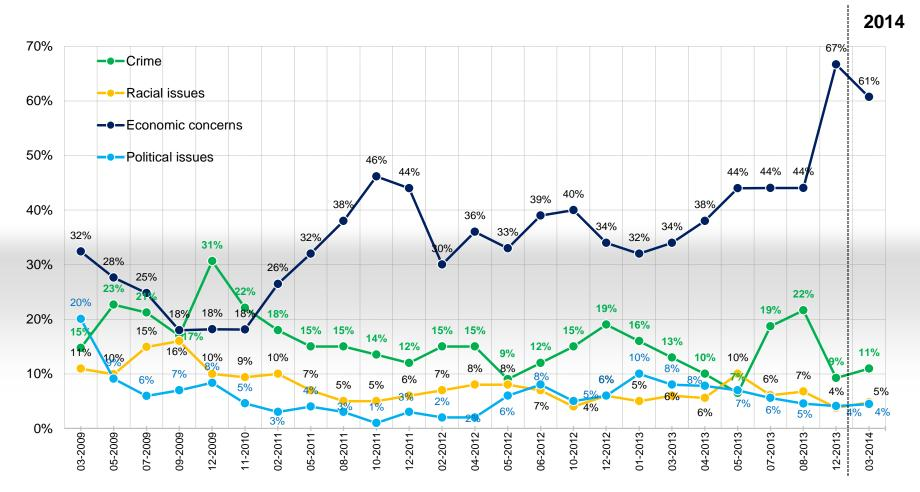
## **Direction of the Country**



Q: What is the reason for you to say so? (open-ended)



Issues

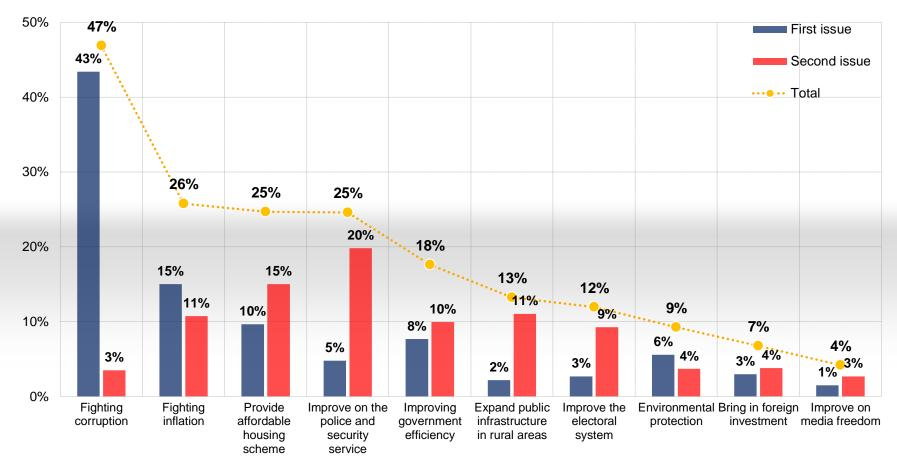


Q: Being as specific as you can, what is the number one problem facing people in this country today? (open-ended)



## **Issues requiring govt attention**

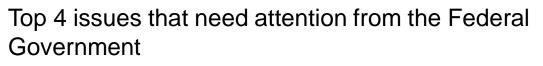
#### Issues that need attention from the Federal Government

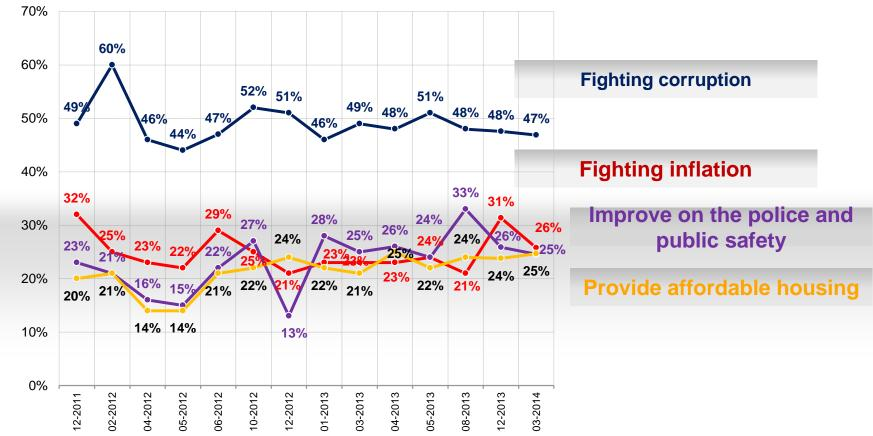


Q: From the following, please choose two (2) issues which you think need attention from the Federal government.



## **Issues requiring govt attention**



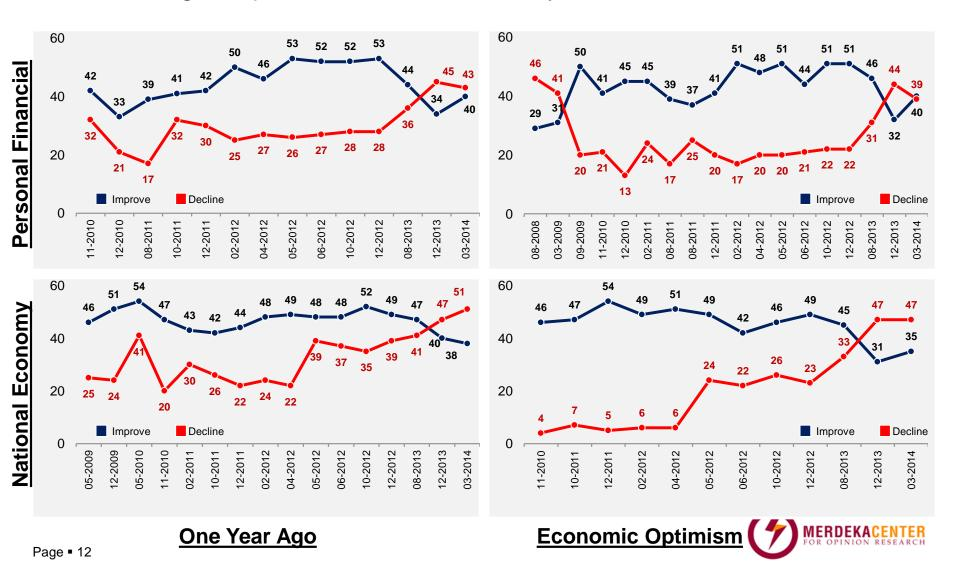


Q: From the following, please choose two (2) issues which you think need attention from the Federal government.



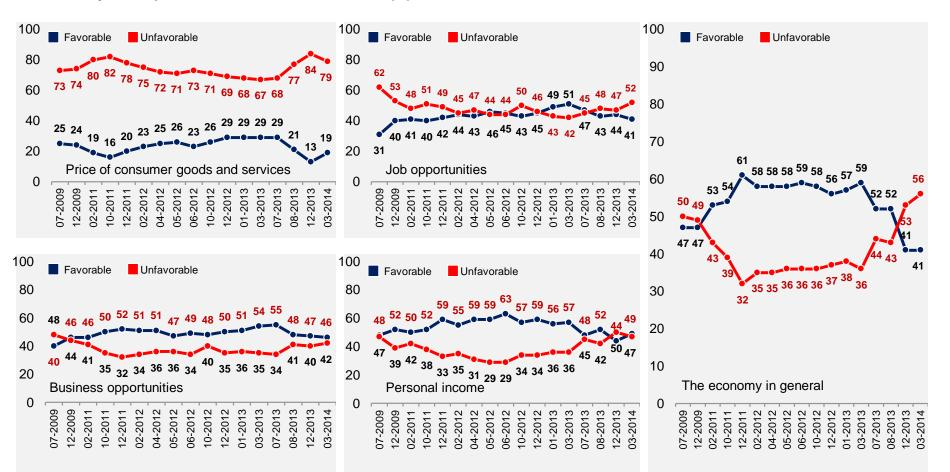
## **Perception on the Economy**

There are slight improvements across all key indicators



## **General Economic Sentiments**

Sentiments over income and prices have become negative but remain steady on jobs and business opportunities

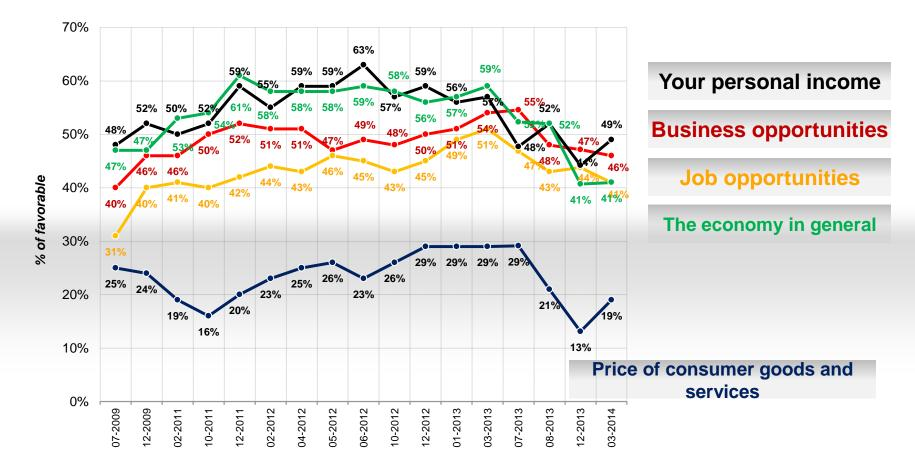


Q: Please tell me if you think... is favorable or unfavorable at the present time?



## **General Economic Sentiments**

#### % respondents expressing "favorable"

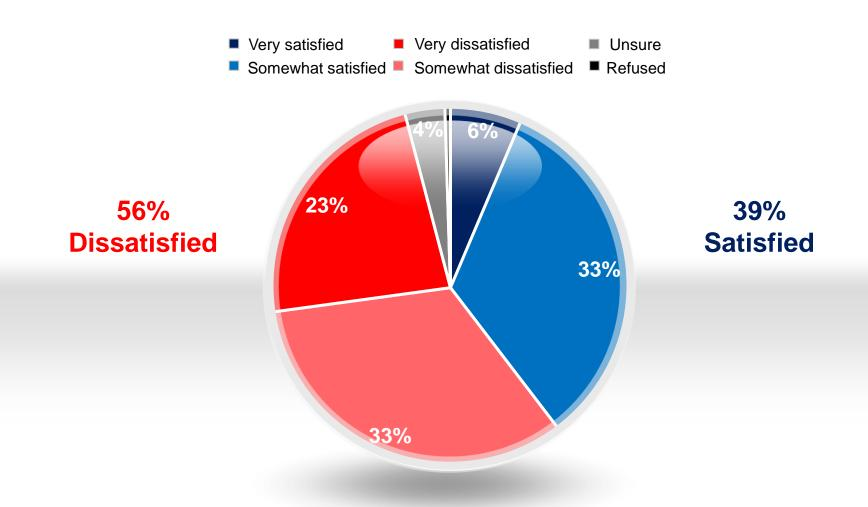


Q: Please tell me if you think... is favorable or unfavorable at the present time?



## Govt handling of the economy

Public Opinion Survey 2014 Peninsular Malaysia Voter Survey N=1005, 7<sup>th</sup> – 20<sup>th</sup> March 2014



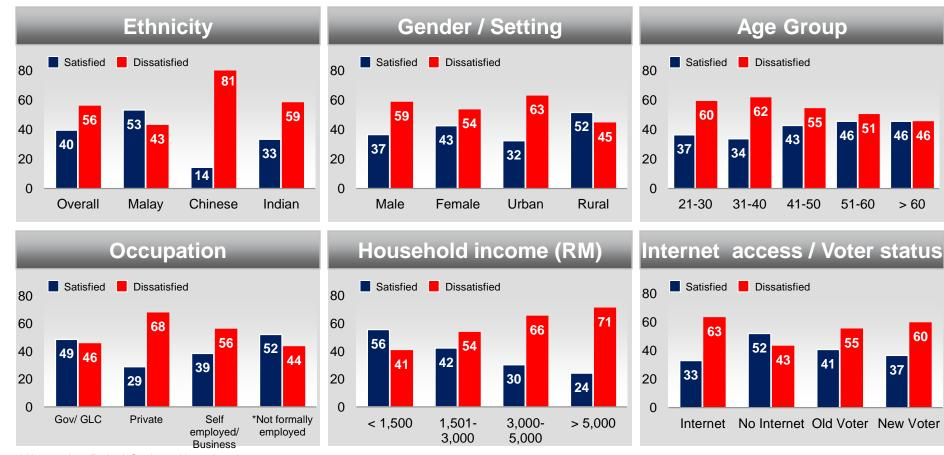
Q: How satisfied or dissatisfied are you with way the government managing the economy at present?



46

60

## Govt handling of the economy



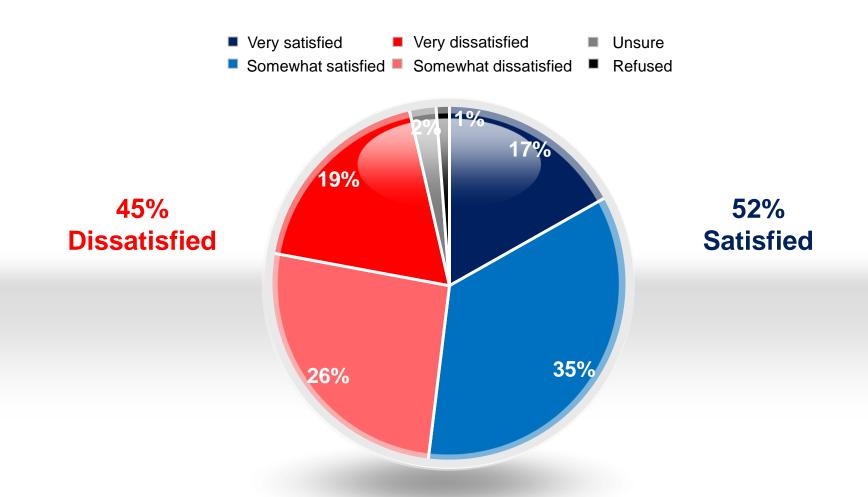
\* Homemaker, Retired, Students, Unemployed

Q: How satisfied or dissatisfied are you with way the government is managing the economy at present?



### **Performance of the Prime Minister**

Public Opinion Survey 2014 Peninsular Malaysia Voter Survey N=1005, 7<sup>th</sup> – 20<sup>th</sup> March 2014



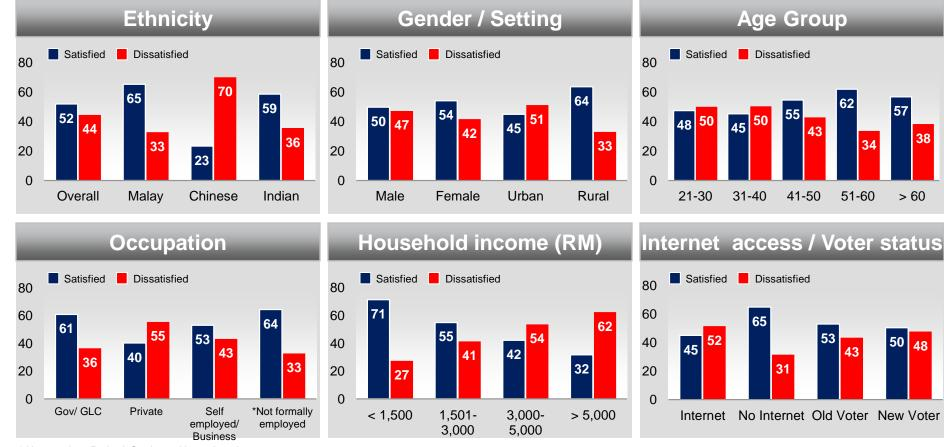


## **Performance of the Prime Minister**

Public Opinion Survey 2014 Peninsular Malaysia Voter Survey N=1005. 7<sup>th</sup> – 20<sup>th</sup> March 2014

38

48

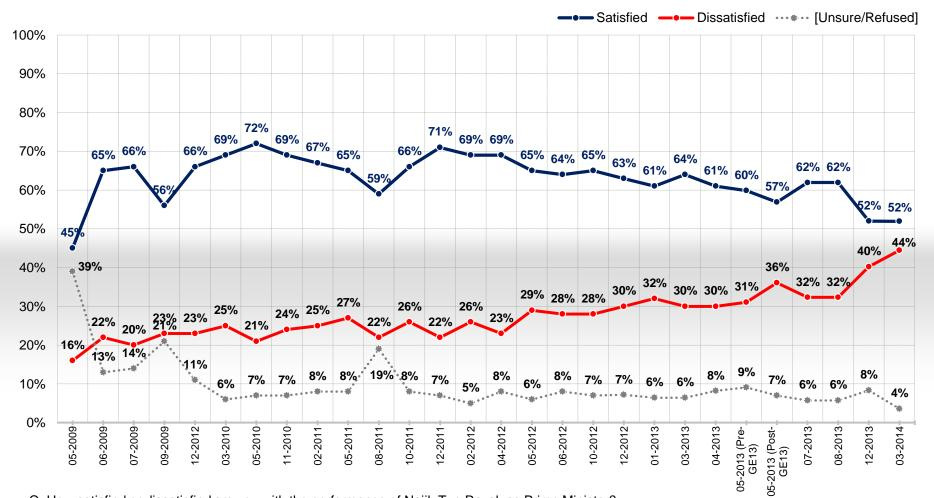


\* Homemaker, Retired, Students, Unemployed



## Satisfaction towards Najib Tun Razak

#### Satisfaction versus Dissatisfaction

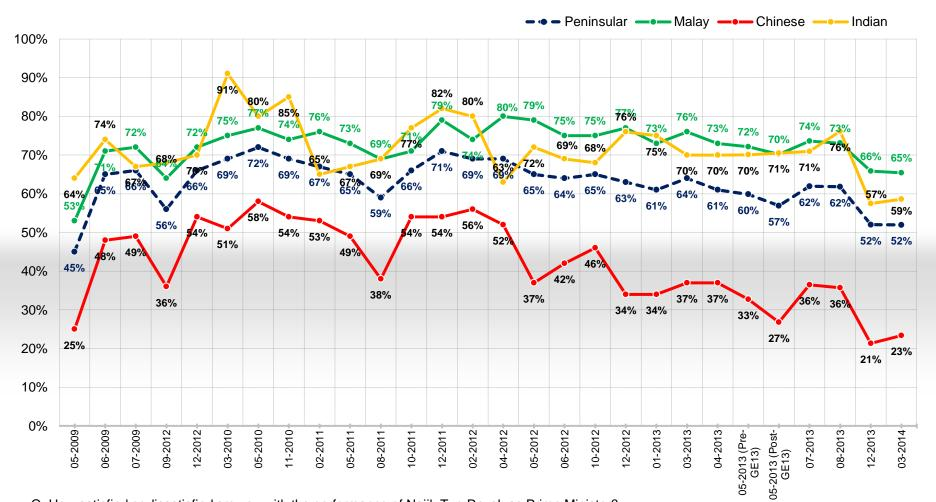




Public Opinion Survey 2014 Peninsular Malaysia Voter Survey N=1005, 7<sup>th</sup> – 20<sup>th</sup> March 2014

## **Satisfaction towards Najib Tun Razak**

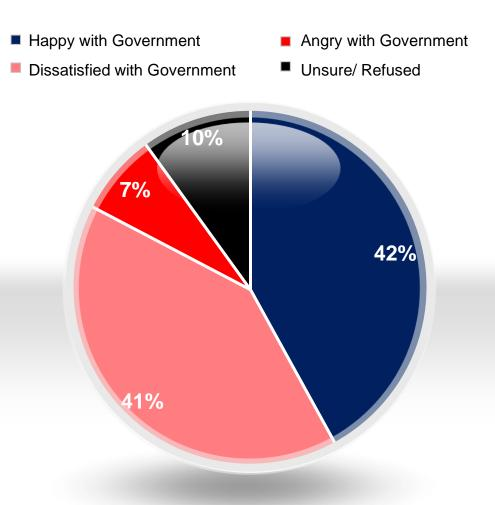
#### Satisfaction across Ethnicity





### **Perception towards Government**

Public Opinion Survey 2014 Peninsular Malaysia Voter Survey N=1005, 7<sup>th</sup> – 20<sup>th</sup> March 2014



Q: Some people say they are happy with the **Government** while others are dissatisfied and others say they are angry? Which one best describes how you feel?



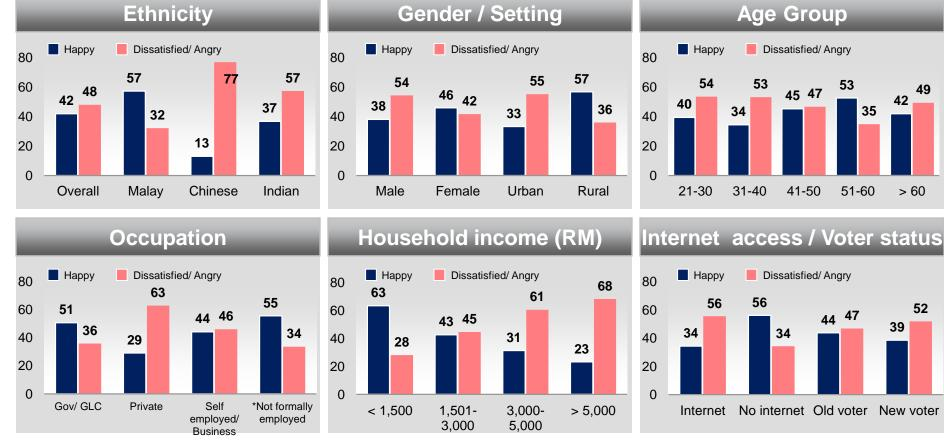
## **Perception towards Government**

Public Opinion Survey 2014 Peninsular Malaysia Voter Survey N=1005, 7th - 20th March 2014

49

> 60

52



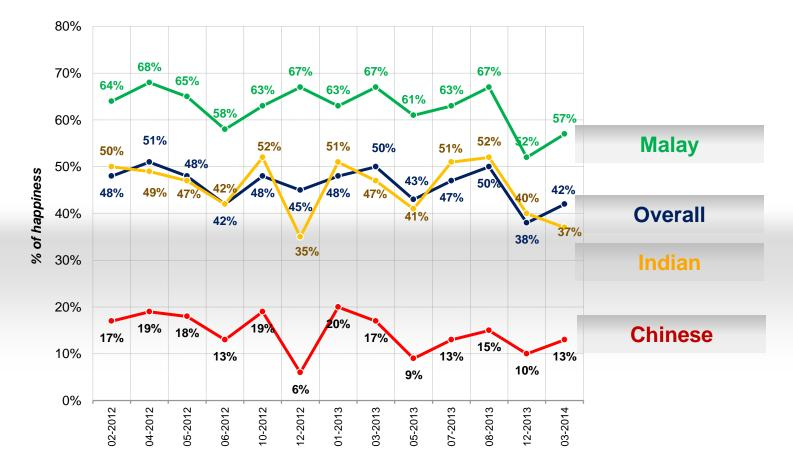
\* Homemaker, Retired, Students, Unemployed

Q: Some people say they are happy with the **Government** while others are dissatisfied and others say they are angry? Which one best describes how you feel?



## **Perception towards Government**

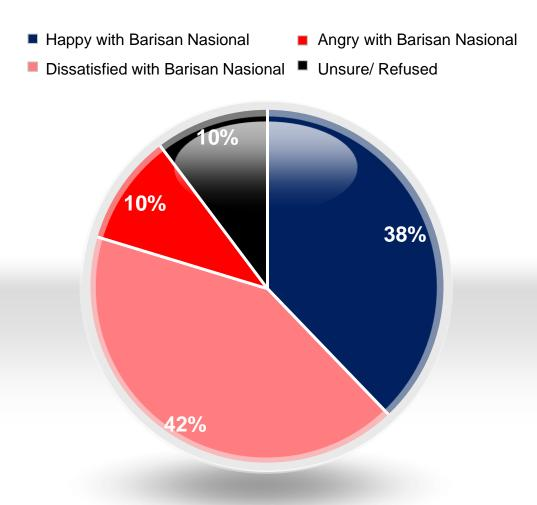
Perception towards Government across Ethnicity % respondents expressing "happy"



Q: Some people say they are happy with the **Government** while others are dissatisfied and others say they are angry? Which one best describes how you feel?



### **Perception towards Barisan Nasional**



Q: Some people say they are happy with **Barisan Nasional**, while others are dissatisfied and others say they are angry? Which one best describes how you feel?



## Perception towards Barisan Nasional

53

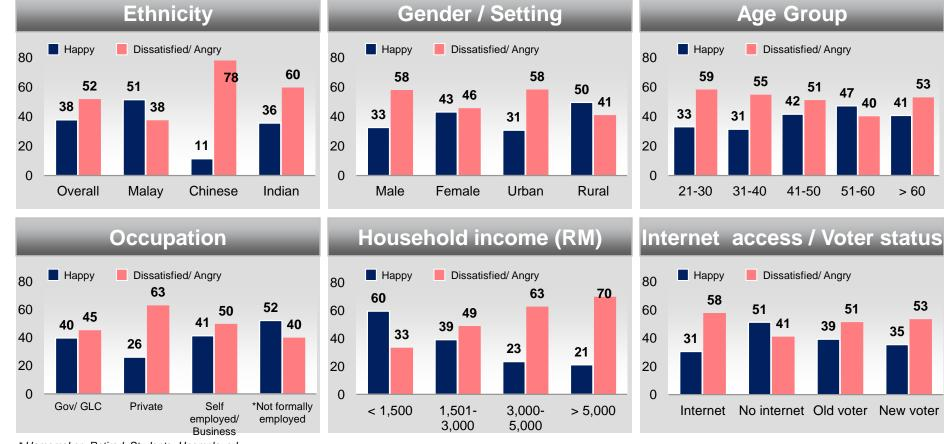
41

> 60

53

35

New voter



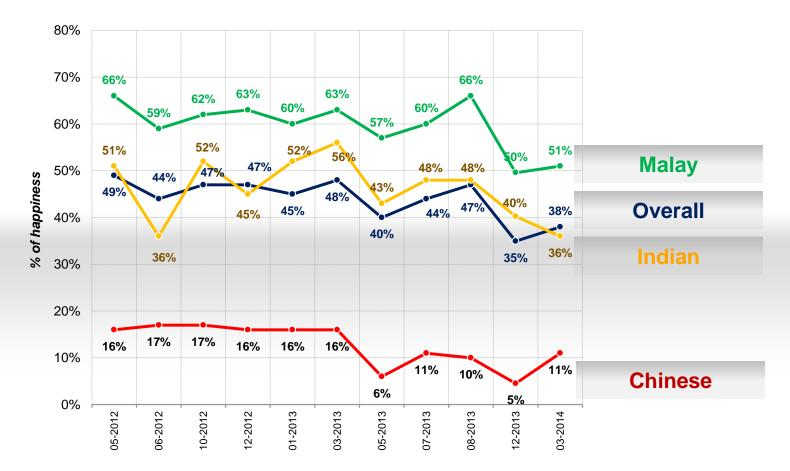
\* Homemaker, Retired, Students, Unemployed

Q: Some people say they are happy with Barisan Nasional, while others are dissatisfied and others say they are angry? Which one best describes how you feel?



## **Perception towards Barisan Nasional**

Perception towards Barisan Nasional across Ethnicity % respondents expressing "happy"

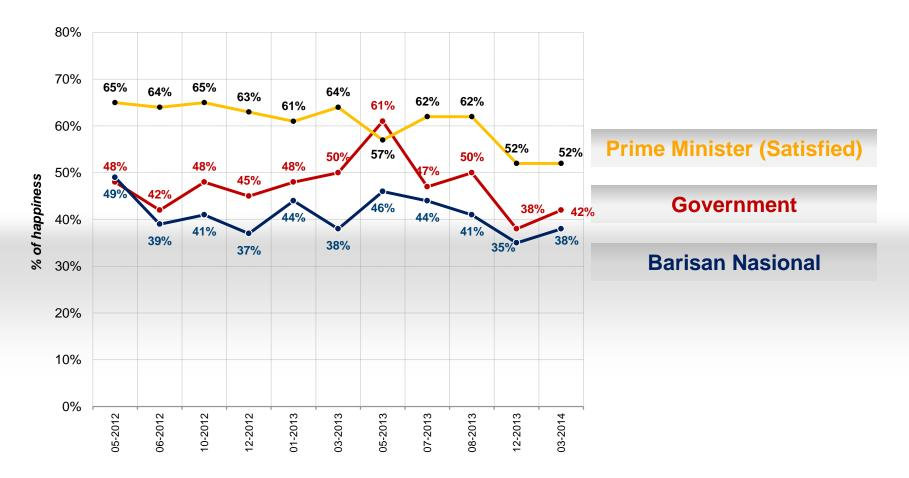


Q: Some people say they are happy with **Barisan Nasional**, while others are dissatisfied and others say they are angry? Which one best describes how you feel?



# Perceptions towards PM, Govt. & BN

#### % respondents expressing "happy"

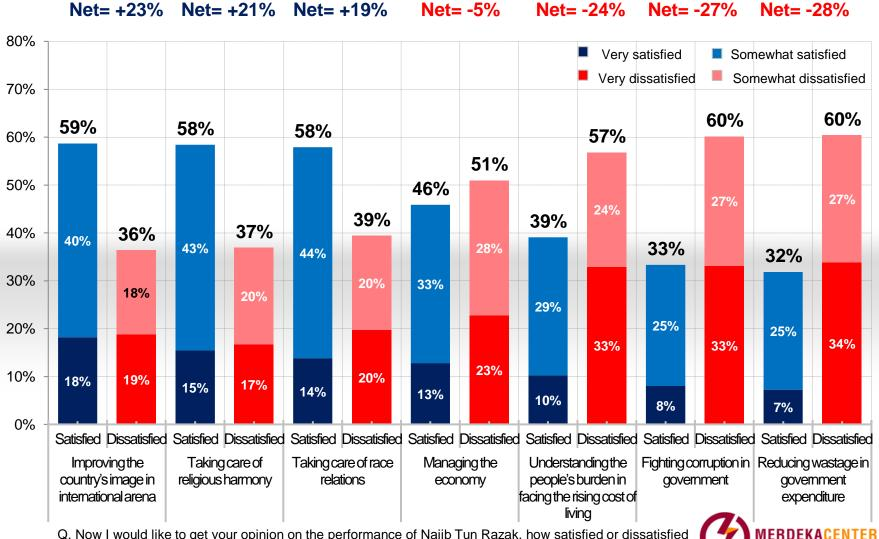


Q: How satisfied or dissatisfied are you with the performance of Najib Tun Razak as Prime Minister?

Q: Some people say they are happy with ... while others are dissatisfied and others say they are angry? Which one best describes how you feel?



### **Performance of the Prime Minister**



Q. Now I would like to get your opinion on the performance of Najib Tun Razak, how satisfied or dissatisfied are you with him in the following areas?

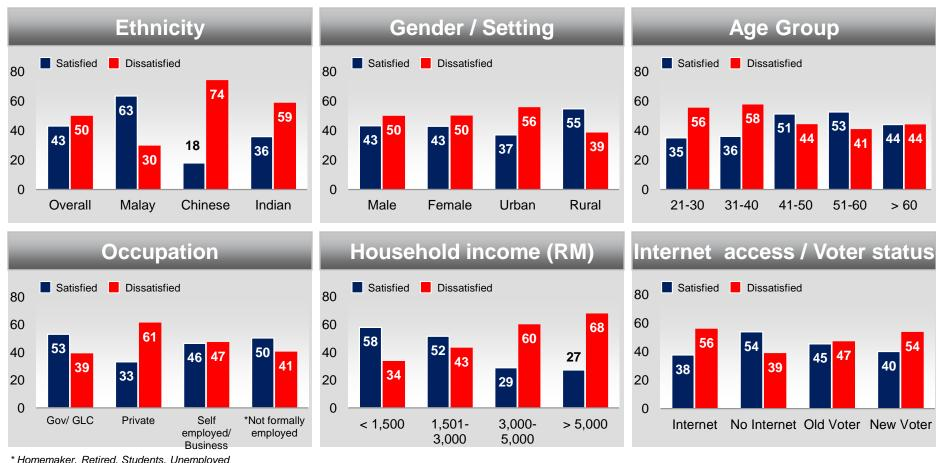
### **Performance of the Prime Minister**

Performance Areas	% Satisfied	% Dissatisfied	% Don't Know/ No Response
Managing the economy	46%	51%	3%
Taking care of race relations	58%	39%	3%
Taking care of religious harmony	58%	37%	5%
Improving the country's image in international arena	59%	36%	5%
Fighting corruption in government	33%	60%	7%
Reducing wastage in government expenditure	32%	60%	8%
Understanding the people's burden in facing the rising cost of living	39%	57%	4%

Q. Now I would like to get your opinion on the performance of Najib Tun Razak, how satisfied or dissatisfied are you with him in the following areas?



# Handling of MH370 Crisis



\* Homemaker, Retired, Students, Unemployed

Q: Now moving to the issue of the missing MH370 aircraft. In your view, how satisfied or dissatisfied are you with the

way the government is handling this issue?

Notes: This guestion was asked from 13th – 20th March 2014, N=513

